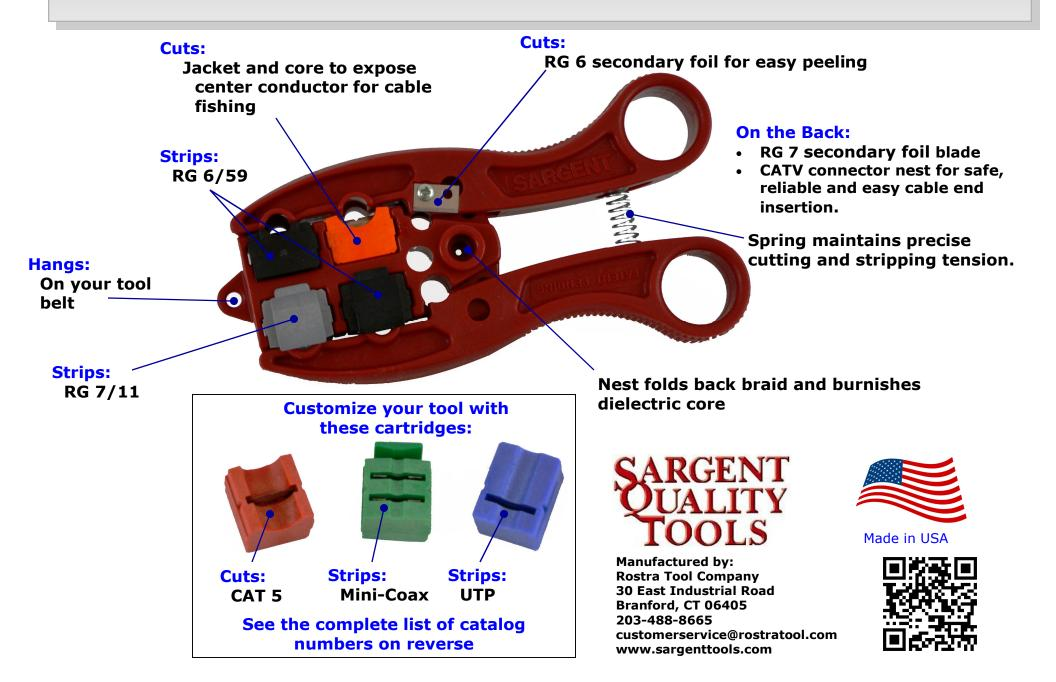
## **SARGENT**<sub>®</sub> Quad-Stripper

It cuts, it strips, it hangs, it burnishes.

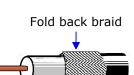
## Perform up to eight cable and wire prep operations with one easy to use tool.



How to use the Quad-Stripper to remove inner foil, burnish the end of foil/foam core and make connector insertion easier.

## **SARGENT** *Quad-Stripper*

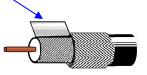




-Insert 6/59 cable into the nest. Outer insulation should be flush to tool body. Rotate tool one or two revolutions

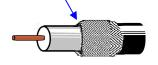
For 7/11 cable use nest on opposite side of tool.

Peel off scored foil to expose second layer of braid.



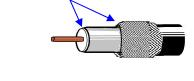


Fold back second layer of braid exposing foil covered foam core.



Insert 6/59 cable into the nest. Push down into nest and rotate back and forth between fingers.

This operation burnishes the end of the foil/ foam core and flairs out braid to make connector insertion easier.



Quad- Stripper Catalog #	8700-00 RG 6/59 Stripper Black	8700-10 RG 7/11 Stripper Gray	8700-15 CAT 5 Cutter Red	8700-25 RG 6/59 Cutter Orange	8700-30 UTP Stripper Blue	8700-70 Mini Coax Stripper Green	Foil Blade RG 6/59	Foil Blade RG 7/11	Cartridges & Foil Blades
8640 QS	2	2					1	1	
8641 QS	2			2			1		
8642 QS	2	1		1			1	1	
8643 QS	3			1			1		
8644 QS	2			1		1	1		
8645 QS	1		1	1	1		1		
8646 QS			2		2				
8647 QS	1	1		1	1		1	1	





Manufactured by: Rostra Tool Company 30 East Industrial Road Branford, CT 06405 203-488-8665 customerservice@rostratool.com www.sargenttools.com

## **Catalog Number Matrix**